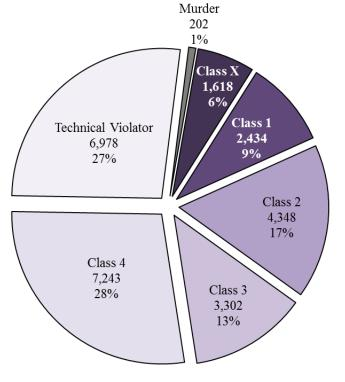


# 2016 Admissions

#### to IDOC

State Fiscal Year 2016 26,145 total admissions



Crime Type	Class 4 Top Holding Offenses	Number of Cases	Percent of Class
Drug	Possession Controlled Substance	2,283	31.5
Property	Theft	1,302	18.0
Other	Driving Revoked License	800	11.0
Other	UUW	518	7.2
Drug	DUI	630	8.7

Crime Type	Class 2 Top Holding Offenses	Number of Cases	Percent of Class
Property	Burglary	819	18.8
Drug	M/D Controlled Substance	785	18.1
Other	UUW Felon	553	12.7
Drug	DUI	402	9.2
Property	Stolen vehicle	236	5.4

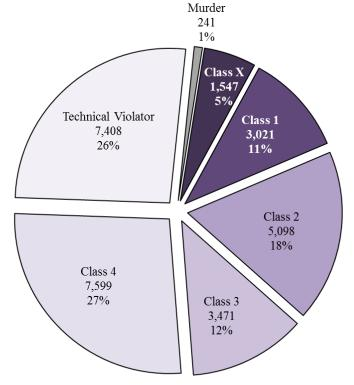
## **2016 Exits**

### from IDOC

State Fiscal Year 2016 28,389 total exits

Crime Type	Class 4 Top Holding Offenses	Number of Cases	Percent of Class
Drug	Possession Controlled Substance	2,397	31.5
Property	Theft	1,387	18.3
Other	Driving Revoked License	882	11.6
Drug	DUI	700	9.2
Other	UUW	493	6.5

Crime Type	Class 2 Top Holding Offenses	Number of Cases	Percent of Class
Property	Burglary	1,110	21.8
Drug	M/D Controlled Substance	947	18.6
Other	UUW Felon	563	11.0
Drug	DUI	422	8.3
Person	Robbery	312	6.1



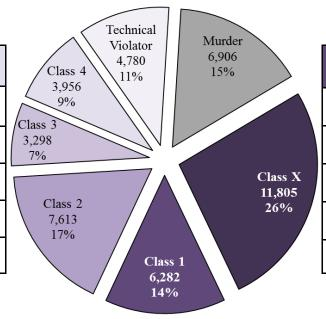


Crime Type	Class X Top Holding Offenses	Number of Cases	Percent of Class
Person	Criminal Sexual Assault	3,001	25.4
Person	Robbery	2,278	19.3
Drug	M/D Controlled Substance	1,398	11.8
Person	Aggravated Battery	1,247	10.6
Person	Attempt Murder	1,208	10.2

# June 30, 2016 IDOC Population

44,823 Inmates Held Six Felony Classes Top 5 Largest Crimes

Crime Type	Class 4 Top Holding Offenses	Number of Cases	Percent of Class
Drug	Possession Controlled Substance	1,299	32.8
Property	Theft	717	18.1
Other	Driving Revoked License	408	10.3
Drug	DUI	335	8.5
Person	Domestic Battery	265	6.7



Type	Offenses	Cases	of Class
Drug	M/D Controlled Substance	1,754	27.9
Property	Burglary	1,332	21.2
Person	Robbery	788	12.5
Person	Criminal Sexual Assault	732	11.7
Person	Discharge Firearm	349	5.6

Crime Type	Class 3 Top Holding Offenses	Number of Cases	Percent of Class
Property	Theft	717	21.7
Person	Aggravated Battery	634	19.2
Other	UUW Felon	289	8.8
Drug	Possession Controlled Substance	249	7.6
Other	Escape	201	6.1

Crime Type	Class 2 Top Holding Offenses	Number of Cases	Percent of Class
Property	Burglary	1,613	21.2
Drug	M/D Controlled Substance	1,326	17.4
Other	UUW Felon	793	10.4
Drug	DUI	764	10.0
Person	Domestic Battery	457	6.0